

# F25 2U Fixed Patch Panel

### Description

FibreFab offers an innovative, robust 2U fixed patch panel. This panel has been designed to accept up to 48 fibres housed within a 2U space.

With the ability to use a full array of adapter types, this panel offers a flexible solution to the end user; enabling them to incorporate a multi functional panel which allows easy access during installation or re-work with no disturbance of the existing cable or fibres.

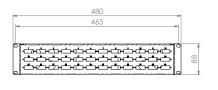
In the addition to array of adapters the panel also offers multiple cable entry solutions, up to 8 standard entry points for loose tube, tight buffered, pre-terminated and steel tape armoured cable.

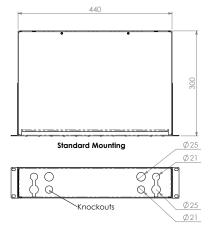
#### Features/Benefits

- Up to 48 fibres in 2U
- Multiple adaptor options available
- 48 adaptor positions
- Individually labelled ports
- ROHS, REACH SvHC
- Fits standard 19"


#### Applications

- > Data centres, premise installations, telecommunication networks
- Ethernet, Fibre Channel, ATM, LAN, MAN and WAN
- Data communication
- Indoor applications











 $\mathbf{O}$ 



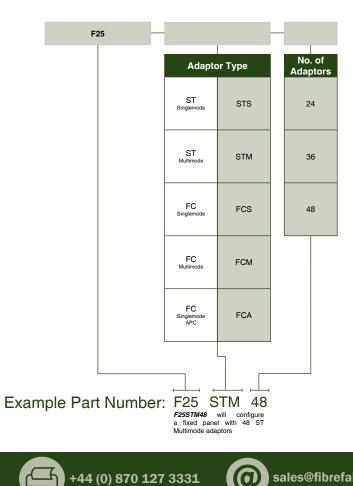


## F25 2U Fixed Patch Panel

#### **Technical Specification**

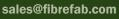
Element	
Height	2U (88.8mm)
Width	480mm
Depth	300mm
Net weight	3.7kg
Packaged weight	3.9kg
Packaged dimensions	530mm (W) x 110mm (H) x 330mm (D)
IP Rating	IP20
Suitable for adaptor type	ST/ FC
Number of ports	48
Mounting adjustment range	80mm
Cable entry 20mm	4
Cable entry 25mm	4
Material	Cold rolled steel
Material thickness	1.2mm
Material coating	Powder coating
Colour	Grey RAL 7035
Operating temperature	-40°C to +60°C
Compliant to	RoHS, Reach / SVHC
Designed in accordance with	TIA/EIA 568.C, ISO/IEC 11801, EN 50173, IEC 60304, IEC 61754, EN 297-1

## Part Number Generator



+44 (0) 870 127 3330

ረ



www.fibrefab.com