C	Part Number	Rev.	Prefix		
CHANN	Configuration Master				
		Date	G6		
Descriptio	n: Green Hornet Enclosure, 6-Inch Series	9/1718			
Matrix:	<u>G 6 LXX SX FX</u> 	BX GX	<u>AXX X</u> 		
Size (Diamete 6	r) 6" Diameter				
	ength)				
L15 L18	15" Height 18" Height (preferred option)				
Sealing Type					
S1	Figure-8 Grommet 4-9 Serrations (No Air Valve)				
S2 SA	Figure-8 Grommet 4-9 Serrations with Air Valve Installed No Grommet				
SB	Serrated Main Grommet (.46)				
SC	Serrated Main Grommet (.49)				
SD SE	Pinned Main Grommet 34 Pinned Main Grommet 34-1 (one hole only)				
SF	Pinned Main Grommet 45				
SG	Pinned Main Grommet 45-1 (one hole only)				
SH	Pinned Main Grommet 56				
SI SJ	Pinned Main Grommet 56-1 (one hole only) Pinned Main Grommet 67				
SK	Pinned Main Grommet 67-1 (one hole only)				
SN	Pinned Main Grommet 09				
SP	Pinned Main Grommet 09-1 (one hole only)				
Fiber Count -					
F0	No Fiber Trays				
F1	24-Fiber				
F2 F3	48-Fiber 72-Fiber				
F3 F4 **	96-Fiber				
	** Patch Panel Assembly replaces one tray in F4 option				
Bracket ——					
B0	No Bracket				
B1 B2	Mounting Bracket (8090) Extended Bracket (01292-C00)				
B3	Aerial Bracket (BR01587) packed / not installed (includes one set of b	brackets)			
Grounding —		ŕ			
G0 G1	None				
G2	Ground Bar Installed (8093) + Qty 3 Bond Clamps (5592) Ground Bar Installed (8093)				
Accessories/(A00	Deptions		<u> </u>		
A00 A01	SC/APC Connectors, Simplex 8-Unit				
A02	SC/APC Connectors, Simplex 16-Unit				
A03	SC/UPC Connectors, Simplex 16-Unit				
A04 A05	LC/APC Connectors, Duplex 8-Unit LC/APC Connectors, Duplex 16-Unit				
A05	LC/UPC Connectors, Duplex 16-Unit				
A07	LC/UPC Connectors, Duplex 24-Unit				
A08	LC/APC Connectors, Duplex 24-Unit				
Optional - Pig	tails				
P	Pigtails Included				
APPROVAL / DATE					
<u>Engineeri</u>	ng <u>Customer Service</u> <u>Marketing</u>	Pro	oduction		
	(All signatures obtained 9/18/18: See master file)				

With Green Hornet The Options Are Endless

Green Hornet returns in the form of a fiber optic, butt splice configuration closure series that offers a simple, easy, and customizable solution for multiple applications in FTTX networks. The legacy of the Green Hornet continues through the use of Channell's patented grommet sealing technology. Green Hornet stays true to its name by offering unbeatable protection.

Unbeatable protection

- Environmentally sealed: air/water tight
- Meets test standards of GR771, IP68, and IEC 61300
- Structural Integrity: impact/solvent/UV resistant

Made for mankind with craft-friendly design

- Quick installation
- Easily re-enterable/reusable

Green Hornet is the most universal, versatile fiber optic closure in the industry, providing the power to customize and solve any of your application needs. Green Hornet can battle the underground, hang on a pole, or fly aerial, and is also able to accommodate a wide range of cable diameters, drop densities, and splice capacities.

> Blown or Conventional Fiber? Flat or Oval Tray? Lubricated or Compression Grommet? Passive Optical Filters? No problem!

Whatever the application, Green Hornet is the solution.

GREEN HORNET: MOST UNIVERSAL CLOSURE IN THE INDUSTR



🖌 Aerial







Green Hornet™ • Flash™ • Incredible Bulk™

G6 conventional fiber shown with with flat trays, mux, and distribution cable

> Optimus™ • Yellow Jacket™

Dedicated to protecting fiber optics through design, innovation, and service.






Subsurface



All Green Hornet models offer a wide range of customizable options and configurations, allowing for flexibility in your FTTX network plan. From conventional and blown fiber. to flat and oval trays, to compression and lubricated grommets, Green Hornet is the most versatile closure in the world.

> to black to ook likeGl



18" 457mm 6' 152mm

6" x 18" 152mm x 457mm

Conventional Fiber

Compression grommet

Tray Design/Max Capacity Oval Tray Design- 32 single circuit trays, or 24 single circuit trays and 4 single element trays, or a combination of the two

Max Splice Capacity 96 single-stacked splice 192 double-stacked splices

Max Drop Density 6 interchangeable ports and 1 main oval port for a max of 36 distribution ports, 6 single branch ports, or combination of the two

6" x 18"

Max Drop Density: 6 interchangeable ports and 1 main oval port to offer a maximum of 36 distribution ports, 6 single branch ports, or a combination of the two

IFIB(

Optimus™ • Flash™ • Incredible Bulk™ • Yellow Jacket™ Green Hornet™

Dedicated to protecting fiber optics through design, innovation, and service.



Conventional Fiber

Compression grommet

Tray Design/Max Capacity: 4 flat splice trays

Max Splice Capacity: 96 single-stacked splice 192 double-stacked splices

18" 457mm

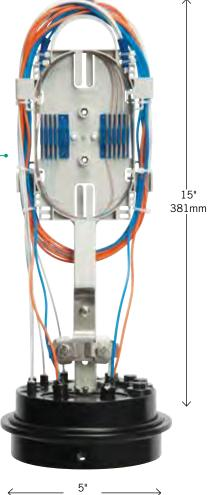


____6" ___ 152mm

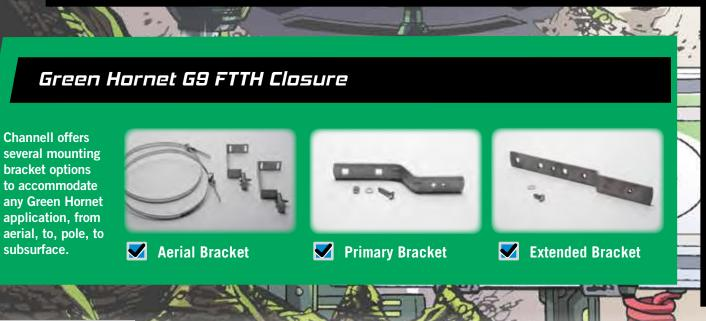
G5

5" x 15" 125mm x 381mm

- **Conventional Fiber**
- Lubricated grommet
- Tray Design/Max Capacity: 4 flat compact splice trays
- Max Splice Capacity: 48 single-stacked splices
- Max Drop Density: 8 distribution ports, 1 main oval port, and 1 ground port



125mm



20" 508mm 100 9"

229mm

9" x 20" 229mm x 508mm

Blown Fiber

- Lubricated grommet
- Tray Design/Max Capacity:
- Max Splice Capacity:
- Max Drop Density: 72 individual drops

9" x 20" 229mm x 508mm

Conventional Fiber

Lubricated grommet

Tray Design/Max Capacity: 6 flat splice trays

Max Splice Capacity: 144 single-stacked splices 288 double-stacked splices

Max Drop Density: 16 distribution ports, 1 main oval port, 2 branch ports, and 1 ground port



Green Hornet™ •

Flash™ • Incredible Bulk™ •

Optimus™ • Yellow Jacket™

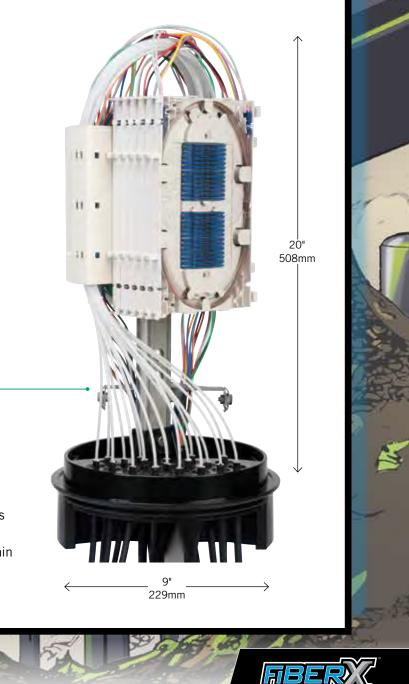
Dedicated to protecting fiber optics through design, innovation, and service.



7

Oval-Single circuit and single element trays

56 single circuit trays: 4 splices per tray, 224 fiber splices 28 single element trays: 12 splices per tray, 336 fiber splices



Grommet Sealing Technologies Offer Power and Choice

Channell's new Compression Grommet brings high drop density to a whole new level. Introducing the newest member of the Green Hornet series: The G6 with Compression Grommet Sealing Technology.

Compression Grommet Sealing

- Bolt driven sealing system: Bolt drives compression which creates an environmental seal
- Completely environmentally sealed: air/water tight weatherproof, and flood proof (in accordance with GR-771-CORE testing requirements)
- Quick and efficient installation
- Intuitive and easy to use
- No special tools are required

Interchangeable Grommet Sealing System

The base offers 1 main cable oval port seal and 6 interchangeable ports that accommodate single cable compression grommets and multiple cable compression grommets giving you the ability to design your own configuration.

The unit offers a max of 36 distribution ports (6 multiple cable compression grommets), 6 single branch ports (single cable compression grommet), or a combination of the two.



Compression Grommet Installation



V Step 1 Install the empty grommet into the port then push the cable through.



Step 2 Tighten the bolt.

Lubricated Grommet

Channell's patented lubricated grommet sealing technology offers an instant, reliable, and guaranteed environmental seal with superior cable retention:

- Offers both cable retention and a guaranteed seal in a single unit
- Completely environmentally sealed: air/water tight, weatherproof, and flood proof (In accordance with Telecordia GR-771-CORE testing requirements)
- Quick, efficient, and tool-less installation: on average, takes less than 1 minute to install
- Superior pull out strength
- Accommodates multiple cable configurations
- Long-term structural integrity

Lubricated grommet sealing technology shown on a G6 base

Lubricated Grommet Installation



V Step 1 Measure the cable diameter



Step 2 Snip the grommet



Flash™ • Incredible Bulk™ • Optimus™ • Yellow Jacket™ Green Hornet™ •

Dedicated to protecting fiber optics through design, innovation, and service.







V Step 3 Lubricate the grommet with Channell lube



V Step 4 Install the grommet into the desired port



💏 Green Hornet Specifications

GR 771 = The Americas

IEC 61300 = International: Australia, New Zealand, Asia, Europe, Africa, Middle East

TEST PERFORMANCE MEASURES

Criteria	Reference Specification	Requirements
Sealing	IEC 61300-2-23; GR 771 5.4.6	No water intrusion
Tightness	IEC 61300-2-38	No continuous air escape
Appearance/Visual	IEC61300-3-1	No performance effecting damage
Optical Measurements	IEC 61300-3-3, 5, and 44 ; GR-771 A.2	Attenuation change

MECHANICAL PERFORMANCE SEQUENCE

Item	Test	Reference Specification	Requirements
1	Cable Clamping	GR-771 5.3.1	Appearance, Tightness,Optical Measurements
2	Sheath Retention	IEC 61300-2-4, GR-771 5.3.2	Appearance, Tightness, Optical Measurements
3	Cable Flexure	IEC 61300-2-37, GR 771 5.3.3	Appearance, Tightness, Optical Measurements
4	Cable Torsion	IEC 61300-2-5 ; GR 771 5.3.4	Appearance, Tightness, Optical Measurements
5	Vertical Drop	GR-771 5.3.5	Appearance, Tightness
6	Crush Resistance	IEC 61300-2-10, GR-771 5.3.6	Appearance, Tightness
7	Axial Compression	IEC-61300-2-11	Appearance, Tightness
8	Impact - Drop Tube	IEC 61300-2-12, GR-771 5.3.7	Appearance, Tightness
9	Water Resistance	IEC 61300-2-23 ; GR 771 5.4.6	Appearance, Tightness, Sealing
10	Central Strength Member	IEC 61300-2-11, GR-771 5.3.10	No protrusion
11	Vibration	GR-771 5.3.9 ; IEC-60068-2-6	Appearance, Tightness

000

ENVIRONMENTAL PERFORMANCE

Item	Test	Reference Specification	Requirements
1	Thermal Aging	GR771 5.4.1	Sealing
2	Assemby and Reconfiguration	IEC 61300-2-33, GR-771 5.4.2	Appearance, Tightness
3	Temperature/Humidity Cycling	GR-771 5.4.3	Appearance, Tightness
4	Temperature Cycling	IEC-61300-2-22	Appearance, Tightness, Sealing
5	Freeze/Thaw	GR-771 5.4.4	Appearance, Tightness
6	Water Resistance	IEC-61300-2-23, GR-771 5.4.6	Sealing
7	Corrosion Resistance	IEC-61300-2-26, GR-771 5.5.3	Appearance, Sealing
8	Chemical Resistance	IEC 61300-2-34, GR-771 5.5.4	80% Property retention
9	UV Resistance	GR771 5.5.5	80% Property retention





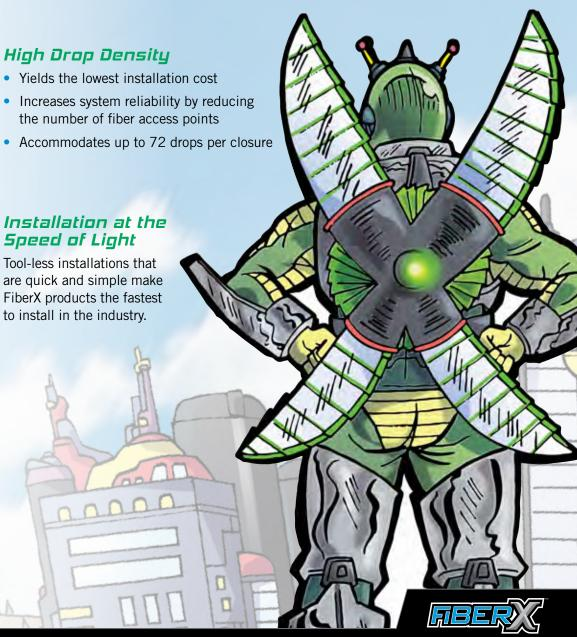


The Seal of Steel

- Completely environmentally sealed: air/water tight, weatherproof, and flood proof (in accordance with Telecordia GR-771-CORE and IEC 61300testing requirements)
- 1 minute to install
- Superior pull out strength • Accommodates multiple cable configurations
- Long-term structural integrity

Speed of Light

FiberX products the fastest to install in the industry.



Green Hornet™ •

Flash™ • Incredible Bulk™ •

Optimus™ • Yellow Jacket™

- Channell's grommet sealing technologies offers an instant, reliable, and guaranteed environmental seal with superior cable retention:
- Quick, efficient, and tool-less installation: on average, takes less than

Dedicated to protecting fiber optics through design, innovation, and service.

Conventional Fiber

Flat Splice Tray Design

12

- Hinged, stackable, and removable, which enables technicians to splice inside the closure, or remove trays and splice outside of the closure
- Accommodate single-fusion, mass-fusion, or mechanical splicing
- Each splice tray accommodates up to 24 single-stacked splices or 48 double-stacked splices.

Grommet Options

• Can accommodate both compression and lubricated grommets.



Compression grommets





Slack storage tray

Slack Storage Tray

- Allows any expressed or uncut tubes/fibers to be looped, stored, and routed within the back of the enclosure
- Permits more slack and • better organization

Splice Holders

- Accommodate, secure, and protect single-stacked or double-stacked splices
- Each splice tray features 2 splice holders
- Each holder has a max capacity of 12 single-stacked spliced or 24 doublestacked splices

G6 conventional fiber with flat trays and lubricated grommets



FIB

Green Hornet™ •

Flash™ • Incredible Bulk™ • Optimus™ • Yellow Jacket™

Dedicated to protecting fiber optics through design, innovation, and service.



Our trays can house a wide range of passive optical components— including CWDM multiplexers, splitters, and patch panels—allowing for an even greater range of flexibility in your network.



CWDM Multiplexers





Splitters



V Patch Panels

G6 conventional fiber with single circuit and single element oval trays and compression grommets



0

0

Blown Fiber

Tray Design 🛏

• The oval tray design used in blown fiber applications allows you to mix and match the tray modules to create a customized combination of single circuit and single element trays. Therefore, the max splice capacity may vary depending on what combination is used.





Single circuit tray

Single element tray

- Can accommodates passive optical components such as splitters
- Can accommodates passive optical components



Single element tray with splitter on G9

G9 blown fiber with single circuit and single element trays and lubricated grommet sealing




Connect & Protect with the FiberXconnect

The Xconnect is a special weapon used by the FiberX team to connect the central network to the blown fiber tubes; and most importantly, protect this connection.

- Capable of connecting and protecting 10 blown fiber tubes
- Environmentally sealed: Air tight/Water tight
- Impervious to hostile environments
- Quick installation







Flash™ • Incredible Bulk™ • Optimus™ • Yellow Jacket™

Dedicated to protecting fiber optics through design, innovation, and service.



S Environmentally sealed with Channell's lubricated grommet sealing technology.